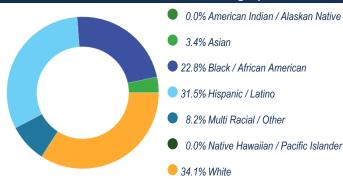


### MARITIME ACADEMY CHARTER SCHOOL (MACHS)

# 2021-22 SCHOOL PROGRESS REPORT ON EDUCATION AND EQUITY

School Code | 3366 Sector | Charter Network | Charters Principal Name | Lucy Feria Address | 2275 Bridge St Phone | 215-535-4555 Website | maritimecharter.org Report Type | High School Grades in Report | 9-12 Admissions Category | Citywide Turnaround Model | N/A Receives K8 Report | Yes Oct 1 Enrollment | 267

#### **Student Enrollment and Demographics**



286

Total Number of Students Served for 10+ Days Over the Year

4.1%

% English Learners

23.2%

% Students with IEPs

83.5%

% Economically Disadvantaged

#### **Student Attendance**

30.4%

% Students Attending at Least 95% of Instructional Days

59.4%

% Students Attending at Least 90% of Instructional Days

#### Score Level

### Level 5

#### **Performance**

At or Above Target in 2 out of 8 Eligible Metrics

25.0 %

### **Improvement**

Insufficient Data for Score

#### **Goal Performance (All Students)**

GOAL 4 | % of 11th Graders Proficient on Algebra, Biology, & Literature Keystones

Score: 26.8 %

-4.9 pts from 2021-2022 target

**NOT MEETING** 

no data prior year

GOAL 5 | % of 12th Grade Career and Technical Education (CTE) Students Meeting Industry Standards

#### Data Unavailable

#### American Indian / Alaskan Native

Insufficient Data for Score

**Performance** 

Insufficient Data for Score

**Improvement** 

Level

#### Asian

Insufficient Data for Score

Insufficient Data for Score

#### Black / African American

Insufficient Data for Score

Insufficient Data for Score

#### Hispanic / Latino

Insufficient Data for Score

Insufficient Data for Score

#### Multi Racial / Other

Insufficient Data for Score

Insufficient Data for Score

#### Native Hawaiian / Pacific Islander

Insufficient Data for Score

Insufficient Data for Score

#### White

Insufficient Data for Score

Insufficient Data for Score

#### **English Learners**

Insufficient Data for Score

Insufficient Data for Score

#### Students with IEPs

Insufficient Data for Score

Insufficient Data for Score

#### **Economically Disadvantaged**

Insufficient Data for Score

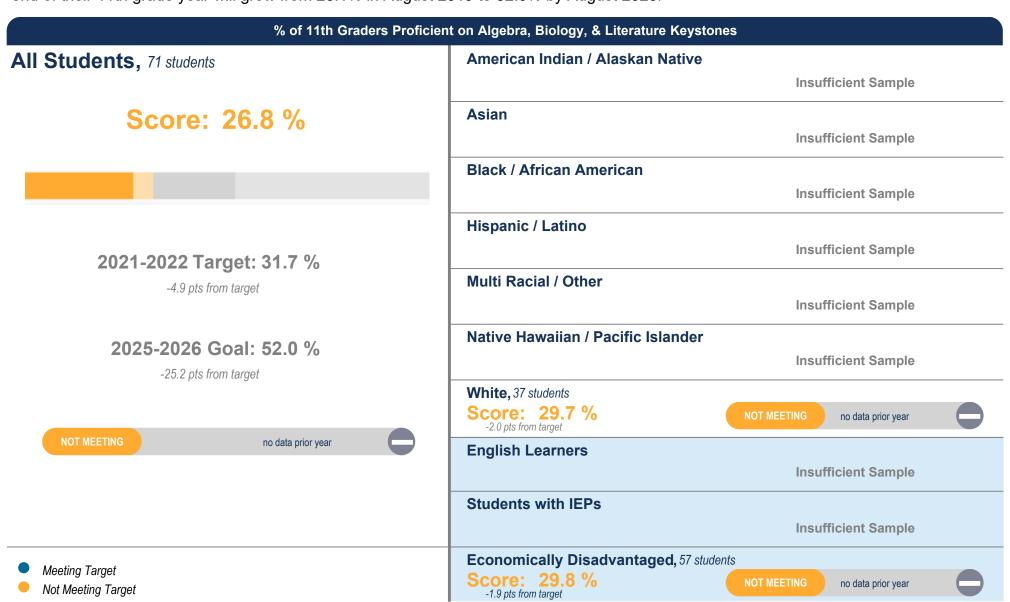
Insufficient Data for Score

Meeting TargetNot Meeting Target

**Goal 4 - Keystone Proficiency** 

School Code | 3366 School Name | Maritime Academy Charter School (MACHS)

**Goal 4:** The percentage of students who are proficient on all three state high school assessments (Algebra, Literature, and Biology) by the end of their 11th grade year will grow from 26.1% in August 2019 to 52.0% by August 2026.



**Goal 5 - Career and Technical Education** 

**Graduation and College Readiness** 

School Code | 3366 School Name | Maritime Academy Charter School (MACHS)

**Goal 5:** The percentage of Career and Technical Education (CTE) students who pass an industry standards-based competency assessment by the end of their 12th grade year will grow from 54.5% in August 2019 to 80.0% in August 2026.

% of 12th Grade CTE Students Meeting Industry Standards

#### **All Students**

#### **Data Unavailable**

#### AP, IB, or Dual Enrollment Course Metrics

17.9 %

19.6 %

62.5 %

% of Students Meeting Standard on AP Exam, on IB Exam, or in Dual Enrollment Course by End of 12th Grade % of Students
Participating in but Not
Meeting Standard on AP
Exam, IB Exam, or Dual
Enrollment Course by the
End of 12th Grade

% of Students Not Participating in AP Exam, IB Exam, or Dual Enrollment Course by the End of 12th Grade

#### Other Key Metrics

98.0 %

50.9 %

53.6 %

Ninth-Grade On-Track Rate First-Fall Matriculation

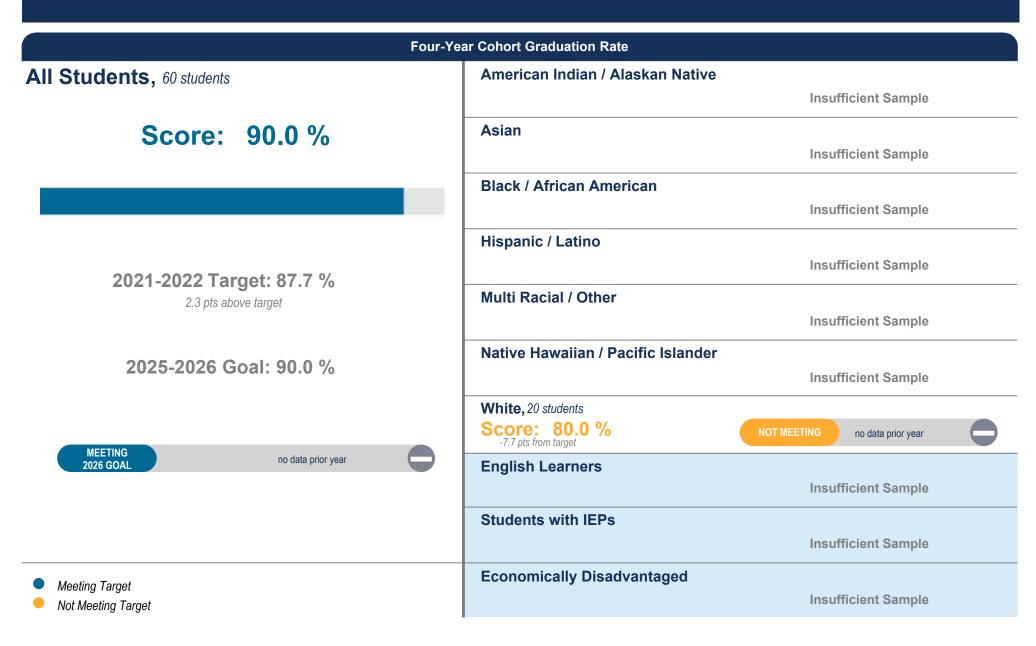
% of Students Completing the FAFSA by End of 12th Grade

Meeting Target

Not Meeting Target

**Graduation and College Readiness** 

School Code | 3366 School Name | Maritime Academy Charter School (MACHS)



**Graduation and College Readiness** 

School Code | 3366 School Name | Maritime Academy Charter School (MACHS)

Four-Year Cohort Drop-Out Rate		Four-Year Cohort Continuation Rate		
All Students 3 out of 60 students Score: 5.0%		All Students 3 out of 60 students Score: 5.0%		
American Indian / Alaskan Native	Insufficient Sample	American Indian / Alaskan Native	Insufficient Sample	
Asian	Insufficient Sample	Asian	Insufficient Sample	
Black / African American	Insufficient Sample	Black / African American	Insufficient Sample	
Hispanic / Latino	Insufficient Sample	Hispanic / Latino	Insufficient Sample	
Multi Racial / Other	Insufficient Sample	Multi Racial / Other	Insufficient Sample	
Native Hawaiian / Pacific Islander	Insufficient Sample	Native Hawaiian / Pacific Islander	Insufficient Sample	
White 2 out of 20 students	Score: 10.0%	White 2 out of 20 students	Score: 10.0%	
English Learners	Insufficient Sample	English Learners	Insufficient Sample	
Students with IEPs	Insufficient Sample	Students with IEPs	Insufficient Sample	
Economically Disadvantaged	Insufficient Sample	Economically Disadvantaged	Insufficient Sample	

**Guardrail 1 - Welcoming and Supportive Schools** 

School Code | 3366 School Name | Maritime Academy Charter School (MACHS)

**Guardrail 1:** Every school will be a safe, welcoming and healthy place where our students, staff and community want to be and learn each day. This means that our schools will be: 1) environmentally safe and clean; and 2) spaces with inclusive climates that provide students with access to robust social, emotional, and mental health supports.



Meeting Target

Not Meeting Target



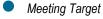
School Has at Least 2 Behavioral/Mental Health Support FTEs per 500 Students

**Guardrail 1 - Welcoming and Supportive Schools** 

School Code | 3366 School Name | Maritime Academy Charter School (MACHS)

**Guardrail 1:** Every school will be a safe, welcoming and healthy place where our students, staff and community want to be and learn each day. This means that our schools will be: 1) environmentally safe and clean; and 2) spaces with inclusive climates that provide students with access to robust social, emotional, and mental health supports.

% of Students Attending at Least	95% of Instructional Days	% of Students Attending		
tudents: 286 Students		Greater Than 95% of Instructional Days	30.4 %	
Score: 30.4 %		90-95% of Instructional Days	29.0 %	
		85-90% of Instructional Days	12.9 %	
<b>2021-2022 Target: 52.9 %</b> -22.5 pts from target	2025-2026 Goal: 60.0 % -29.6 pts from target	80-85% of Instructional Days	12.6 %	
NOT MEETING	no data prior year	Less than 80% of Instructional Days	15.0 %	
% of Students Attending at Least	90% of Instructional Days	Additional Met	rics	
Students: 286 Students Score: 59.4 %		Not Applicable	Not Applicable	
Score: 5	59.4 %			
Score: 8	59.4 %	% of Teachers Attending at Least 95% of Work Days (Cumulative)	Teacher Annual Retention	
2021-2022 Target: 82.3 % -22.9 pts from target	2025-2026 Goal: 94.0 % -34.6 pts from target	at Least 95% of Work	Teacher Annual Retention  Not Applicable	



Not Meeting Target

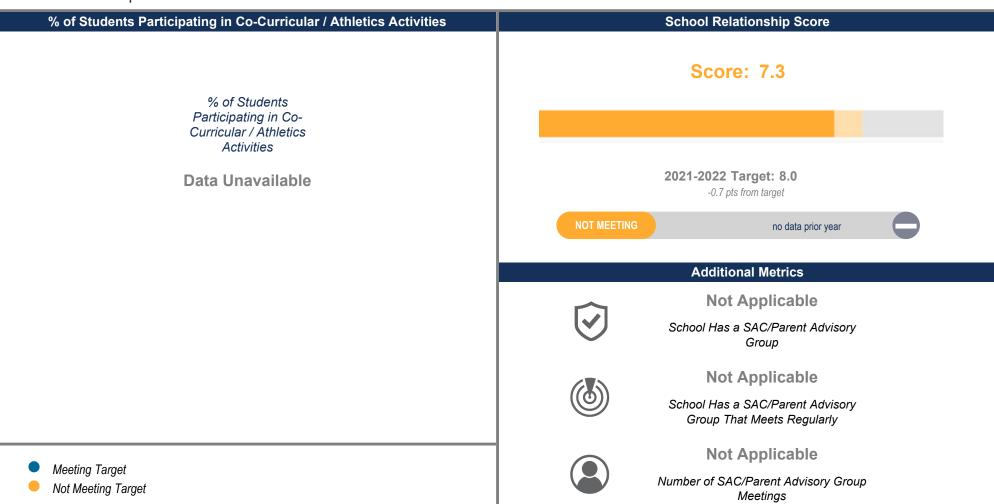
Guardrail 2 - Enriching and Well-rounded School Experiences

Guardrail 3 - Partnering with Parents / Family Members

School Code | 3366 School Name | Maritime Academy Charter School (MACHS)

**Guardrail 2:** Every student will have a well-rounded education with co-curricular opportunities, including arts and athletics, integrated into the school experience.

**Guardrail 3:** Every parent and guardian will be welcomed and encouraged to be partners in their child's school community.



**Guardrail 4 - Addressing Racist Practices** 

School Code | 3366 School Name | Maritime Academy Charter School (MACHS)

Guardrail 4: Our students' potential will not be limited by practices that perpetuate systemic racism and hinder student achievement.

	Suspension Disproportionality			% of Students Receiving Zero Out-of-School Suspensions		
	% of Enrollment (Total Enrollment)		% of Suspensions Given to Each Subgroup	All Students: 286	Students	
All Students						
American Indian / Alaskan Native	0.0 %	(0)	0.0 %	97.2 %		
Asian	3.4 %	(9)	0.0 %			
Black / African American	22.9 %	(61)	25.0 %	<b>2021-2022 Target</b> 2.2 pts above to		<b>926 Goal: 95.0 %</b> 2.2 pts above target
Hispanic / Latino	31.5 %	(84)	37.5 %	MEETING	no data pri	or year
Multi Racial / Other	8.2 %	(22)	0.0 %	2026 GOAL	no data pin	or year
Native Hawaiian / Pacific Islander	0.0 %	(0)	0.0 %	Disproportion	ality in AP, IB, and Dual Enr	ollment Courses
White	34.1 %	(91)	37.5 %	_ All Students	Black / African American	Hispanic / Latino
English Learners	4.1 %	(11)	0.0 %	37.5 %	35.7 %	47.4 %
Students with IEPs	23.2 %	(62)	37.5 %			
Economically Disadvantaged	83.5 %	(223)	87.5 %	<ul><li>Meeting Target</li><li>Not Meeting Tar</li></ul>	rget	